



Updated August 2, 2021

Summary: Based on climate predictions, current conditions, and field observations, the threat for mass coral bleaching within the FKNMS remains **MODERATE**.

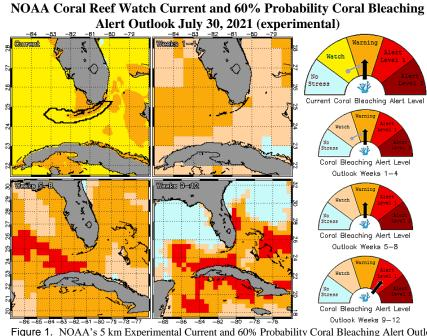


Figure 1. NOAA's 5 km Experimental Current and 60% Probability Coral Bleaching Alert Outlook Areas through October 2021. Updated July 30, 2021. <u>http://coralreefwatch.noaa.gov/vs/gauges/florida_keys.php</u>

Weather and Sea Temperatures

According to the newly released NOAA Coral Reef Watch (CRW) experimental 5-kilometer (km) Satellite Current and 60% Probability Coral Bleaching Alert Area, most areas of the Florida Keys National Marine Sanctuary are under a bleaching Warning, which means bleaching is likely and the potential exists for more bleaching warnings and alerts if sea temperatures continue to increase in the next few weeks (Fig. 1)

Recent remote sensing analysis by NOAA's CRW program indicates that the Florida Keys region is currently experiencing elevated thermal stress. NOAA's new experimental 5 km Coral Bleaching HotSpot Map (Fig. 2), which illustrates current sea surface temperatures compared to the average temperature for the warmest month, shows sea surface temperatures are currently elevated in the Florida Keys. Similarly, NOAA's experimental 5 km Degree Heating Weeks (DHW) map, which illustrates how much heat stress has built up over the past 12 weeks (Fig.3), indicates accumulated temperature stress currently evident in the Florida Keys region. NOAA's Integrated Coral Observing Network (ICON) and Pacific Marine Environmental Laboratory (PMEL) monitoring stations, which provide near real time *in-situ* sea temperature and wind data along the outer reef tract throughout the Florida Keys as well as Mote Marine Laboratory (MML) insitu temperature collected at Looe Key SPA Newfound Harbor SPA, and Sand Key Nursery confirm that temperatures have been steadily increasing over the past two weeks, to 30°C or above (Fig.4), likely due in part to lighter wind conditions during this period (Fig. 5). Mote Marine Laboratory will

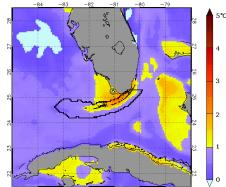


Figure 2. NOAA's Experimental 5km Coral Bleaching HotSpot Map for Florida July 30, 2021. https://coralreefwatch.noaa.gov/vs/gauges/florida_keys.php

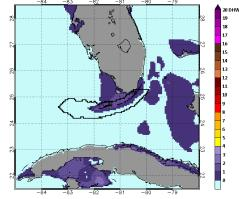
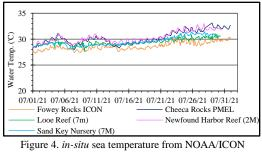


Figure 3. NOAA's Experimental 5km Degree Heating Weeks Map for Florida July 30, 2021. https://coralreefwatch.noaa.gov/vs/gauges/florida_keys.php



monitoring stations (July 1-31, 2021).

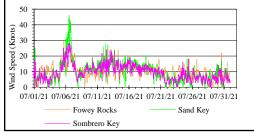


Figure 5. Wind speed data from NOAA/ICON monitoring stations (July 1-31, 2021).

continue to monitor the NOAA HotSpot maps, DHW maps, and ICON sea temperature data from NOAA monitoring stations on a weekly basis for the remainder of the bleaching season.



Mote Marine Laboratory / Florida Keys National Marine Sanctuary **Coral Bleaching Early Warning Network Current Conditions Report #20210802**



urrent Coral Conditions



Figure 7. Paling Siderastrea siderea off of Cudjoe on 7/27/2021.

A total of 33 BleachWatch Observer reports were received during the month of July (Fig.6), with 5 reports indicating isolated colonies exhibiting signs of paling (Fig. 7) or partial bleaching. The remaining 18 reports indicated that no significant signs of coral bleaching were observed. At those sites where paling/partial bleaching was noted, the overall percentage of corals exhibiting signs of thermal stress was 1-10%, The majority of paling/partial bleaching observations consisted of isolated colonies of Encrusting/Mound/Boulder corals (Siderastrea spp.), and Brain corals (Colpohyllia natans). Other observations included paling of Palythoa spp., and Fire Coral as well as



Figure 8. Orbicella faveolata with SCTLD at Rock Key on 7/21/2021.

several reports of coral disease, mainly the Stony Coral Tissue Loss Disease (SCTLD) (Fig. 8).

Continued field observations are needed as widespread coral bleaching could potentially develop if environmental conditions continue to be favorable. Please remember to report even if there is no bleaching at your site. Report at www.mote.org/bleachwatch.



BleachWatch Reports for July 1-31, 2021

Figure 6. Overview of BleachWatch observer reports submitted from July 1-31, 2021

For more information about the BleachWatch program, or to submit a bleaching observation, contact:

Cory Walter Mote Marine Laboratory 24244 Overseas Highway Summerland Key, FL 33042 (305) 395-8730 http://www.mote.org/bleachwatch



FUNDING THANKS TO....



Page 2 of 2